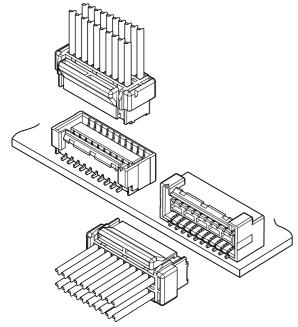


ZPD CONNECTOR



1.5mm pitch/Disconnectable Crimp style connectors



In order to correspond to the high-density PC board designing, this ZPD connector is designed as 1.5mm pitch double row type connector with secure locking device. Low insertion force is realized and good mating feeling is also prepared, and these provide the certain mating operation.

- Secure locking structure
- Low insertion force
- Suction area for picking up
- Improvement of engagement with prying

Specifications -

• Current rating: 2A AC, DC (AWG #24)

Voltage rating: 100V AC, DC
Temperature range: -25°C to +85°C

(including temperature rise in applying

electrical current)

Contact resistance: Initial value/30m Ω max.

After environmental testing/60m Ω max.

• Insulation resistance: 500M Ω min. • Withstanding voltage: 500V AC/minute

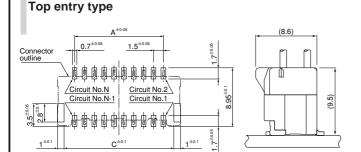
 Applicable wire: Conductor size/AWG #28 to #24 Insulation O.D./0.8 to 1.2mm

* Compliant with RoHS.

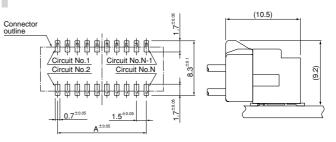
* Refer to "General Instruction and Notice when using Terminals and Connectors" at the end of this catalog.

* Contact JST for details.

PC board layout (viewed from component side) and Assembly layout

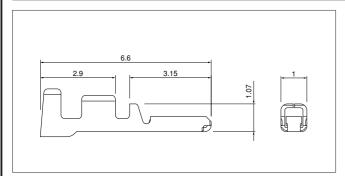


Side entry type



- Note: 1. Tolerances are non-cumulative: $\pm 0.05 \text{mm}$ for all centers.
 - 2. The dimensions above should serve as a guideline. Contact JST for details.

Contact



Model No.	Applica	ble wire	Insulation O.D.	Q´ty/	
	mm²	AWG#	(mm)	reel	
SZPD-002T-P0.3	0.08~0.21	28~24	0.8~1.2	16,000	

Material and Finish

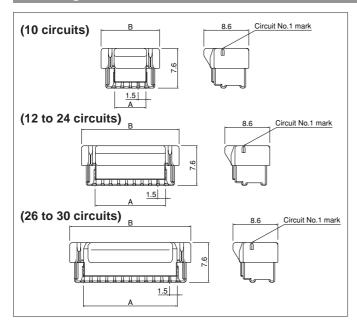
Copper alloy, tin-plated (reflow treatment)

RoHS compliance

Contact	Crimping	Applicator			
Contact	machine	Crimp applicator	Dies	Crimp applicator with dies	
SZPD-002T-P0.3	AP-K2N	MKS-L	MK/SZE-002-03	APLMK SZE002-03	

ZPD CONNECTOR

Housing



Circuits	Model No.	Dimensi	04/-	
		Α	В	Q'ty / bag
10	ZPDR-10V-S	6.0	11.2	1,000
12	ZPDR-12V-S	7.5	12.7	1,000
14	ZPDR-14V-S	9.0	14.2	1,000
16	ZPDR-16V-S	10.5	15.7	1,000
18	ZPDR-18V-S	12.0	17.2	1,000
20	ZPDR-20V-S	13.5	18.7	1,000
22	ZPDR-22V-S	15.0	20.2	1,000
24	ZPDR-24V-S	16.5	21.7	1,000
26	ZPDR-26V-S	18.0	23.2	1,000
28	ZPDR-28V-S	19.5	24.7	500
30	ZPDR-30V-S	21.0	26.2	500

Material

PBT, UL94V-0, natural

RoHS compliance

<For reference> As the color identification,

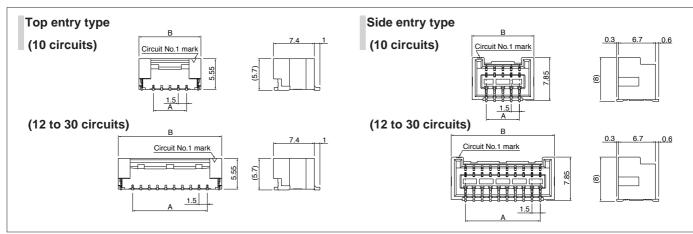
the following alphabet shall be put in the underlined part.

For availability, delivery and minimum order quantity, contact JST.

ex. ZPDR-10V-S

S...natural Z...ivory MG...moss green TR...tomato red DPK...dark pink E...blue

Shrouded header



Top entry type

Circuits	Model No.	Dimensions (mm)			Q'ty /
		Α	В	С	reel
10	BM10B-ZPDSS-TF	6.0	11.2	9.2	1,000
12	BM12B-ZPDSS-TF	7.5	12.7	10.7	1,000
14	BM14B-ZPDSS-TF	9.0	14.2	12.2	1,000
16	BM16B-ZPDSS-TF	10.5	15.7	13.7	1,000
18	BM18B-ZPDSS-TF	12.0	17.2	15.2	1,000
20	BM20B-ZPDSS-TF	13.5	18.7	16.7	1,000
22	BM22B-ZPDSS-TF	15.0	20.2	18.2	1,000
24	BM24B-ZPDSS-TF	16.5	21.7	19.7	1,000
26	BM26B-ZPDSS-TF	18.0	23.2	21.2	1,000
28	BM28B-ZPDSS-TF	19.5	24.7	22.7	1,000
30	BM30B-ZPDSS-TF	21.0	26.2	24.2	1,000

Material and Finish

Contact: Copper alloy, copper-undercoated, tin-plated (reflow treatment) Wafer: Polyamide, UL94V-0, natural

Reinforcing tab: Copper alloy, copper-undercoated, tin-plated (reflow treatment)

RoHS compliance This product displays (LF)(SN) on a label. This products listed above are supplied on embossed-tape.

Side entry type

Circuits	Model No.	Dimension	Q'ty /		
	Widdel No.	Α	В	reel	
10	SM10B-ZPDSS-TF	6.0	11.2	700	
12	SM12B-ZPDSS-TF	7.5	12.7	700	
14	SM14B-ZPDSS-TF	9.0	14.2	700	
16	SM16B-ZPDSS-TF	10.5	15.7	700	
18	SM18B-ZPDSS-TF	12.0	17.2	700	
20	SM20B-ZPDSS-TF	13.5	18.7	700	
22	SM22B-ZPDSS-TF	15.0	20.2	700	
24	SM24B-ZPDSS-TF	16.5	21.7	700	
26	SM26B-ZPDSS-TF	18.0	23.2	700	
28	SM28B-ZPDSS-TF	19.5	24.7	700	
30	SM30B-ZPDSS-TF	21.0	26.2	700	

Material and Finish

Contact: Copper alloy, copper-undercoated, tin-plated (reflow treatment) Wafer: Polyamide, UL94V-0, natural

RoHS compliance This product displays (LF)(SN) on a label. This products listed above are supplied on embossed-tape.

<For reference> As the color identification, the following alphabet shall be put in the underlined part. For availability, delivery and minimum order quantity, contact JST.

ex. BM10B-ZPDSS-TF SM10B-ZPDSS-TF

S...natural Z...ivory MG...moss green TR...tomato red DPK...dark pink E...blue