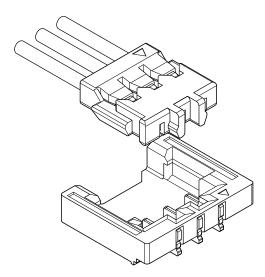


ACHF CONNECTOR



1.2 mm pitch/Disconnectable Crimp style connectors



This ACHF connector is compact and low profile type, height 1.43 mm and width 4.95 mm, 1.2 mm pitch wire-to-board connector.

- High-strength
- Top entry but side feed type
- Connector for power supply (Power supply circuit: 2.5 A, Signal circuit: 1.0 A)

Specifications-

• Current rating: 2.5 A AC, DC (AWG #28)

(Signal circuit of 4 and 6 circuits is 1.0 A.)

					C	Current unit: A
No. of circuits	1	2	3	4	5	6
3	2.5	2.5	2.5			
4	2.5	1.0	1.0	2.5		
6	2.5	2.5	1.0	1.0	2.5	2.5

- Voltage rating: 50 V AC, DC
- Temperature range: -25°C to +85°C

(including temperature rise in applying

electrical current)

• Contact resistance: Initial value/ 10 m Ω max.

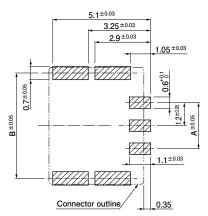
After environmental tests/ 20mΩ max.

- Insulation resistance: 100 MΩ min.
- Withstanding voltage: 500 VAC/minute
- Applicable wire: Conductor size/ AWG #30 to #28 Insulation O.D./ 0.5 to 0.63 mm
- * Compliant with RoHS.
- * Refer to "General Instruction and Notice when using Terminals and Connectors" at the end of this catalog.
- * Contact JST for details.

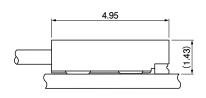
Standards -

Recognized E60389

PC board layout and Assembly layout



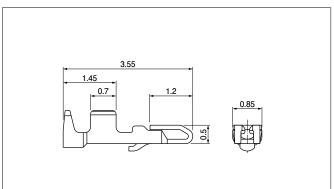
No. of	Dimensions (mm)		
circuits	Α	В	
3	2.4	5.5	
4	3.6	6.7	
6	6.0	9.1	



Note: 1. The above figure is the figure viewed from the connector mounting side.

2. Tolerances are non-cumulative: ± 0.05 mm for all centers. The dimensions above should serve as a guideline. Contact JST for details.

Contact



Madal Na	Applica	ble wire	Insulation O.D. (mm)	Q'ty / reel	
Model No.	mm ²	AWG#	insulation O.D. (mm)		
SACHF-003GAC-P0.2	0.05 to 0.08	30 to 28	0.5 to 0.63	40,000	

Material and Finish

Copper alloy, nickel-undercoated, gold-plated

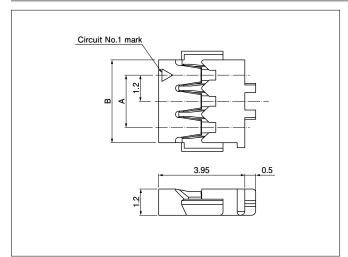
RoHS compliance

	Crimping	Applicator			
Contact	machine	Crimp applicator	Dies	Crimp applicator with dies	
SACHF-003GAC-P0.2	VD KON	MKS-L-10-4	MK/SACHF-003-02	APLMK SACHF003-02	
3ACHT-003GAC-P0.2	AF-NZIN	_	_	_	

Note: Contact JST for fully automatic crimping applicator.

ACHF CONNECTOR

Housing



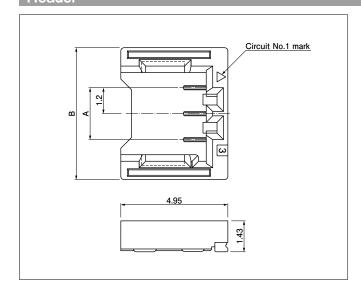
No. of circuits	Model No.	Dimensions (mm)		Q'ty /
		Α	В	bag
3	ACHFR-03V-H	2.4	3.8	1,000
4	ACHFR-04V-H	3.6	5.0	1,000
6	ACHFR-06V-H	6.0	7.4	1,000

Material

PBT, UL94V-0, gray

RoHS compliance

Header



No. of	Model No.	Dimensio	ons (mm)	Q'ty /	
circuits	circuits Model No.		В	reel	
3	BM03B-ACHFKS-GACN-ETF	2.4	6.1	6,000	
4	BM04B-ACHFKS-GACN-ETF	3.6	7.3	6,000	
6	BM06B-ACHFKS-GACN-ETF	6.0	9.7	6,000	

Material and Finish

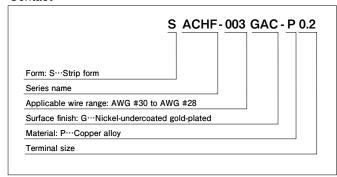
Contact: Copper alloy, nickel-undercoated, gold-plated (nickel-stripe)
Housing: Heat resisting resin, UL94V-0, black
Reinforcement: Copper alloy, copper-undercoated, tin-plated (reflow treatment)

RoHS compliance This product displays (LF)(SN) on a label. Note: The products listed above are supplied on embossed-tape.


ACHF CONNECTOR

Model number allocation

Contact



Housing



Header

