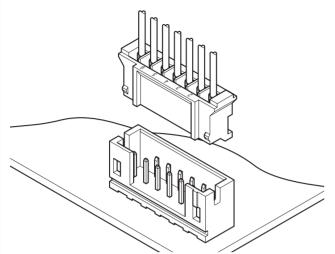


CONNECTOR



2.0mm pitch/Disconnectable Crimp style connectors



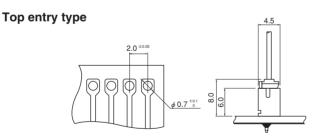
PH

This is a thin, low-profile 2.0mm pitch connector 8.0mm in height after mounting and 4.5mm in width. It is designed to meet the demand for high-density connection of internal wires to printed circuit boards. It is compact, highly reliable and low in cost.

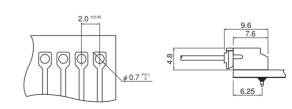
- Reliable contact
- Fully shrouded header
- Printed circuit board retention mechanism
- Surface mount model (SMT)

PC board layout and Assembly layout

<Through-hole type (viewed from soldering side) >



Side entry type

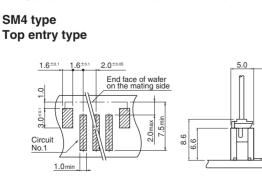


Note: 1. Tolerances are non-cumulative: ±0.05mm for all centers.

2. Hole dimensions differ according to the kind of PC board and piercing method. If PC boards made of hard material are used, the hole dimensions should be larger. The dimensions above should serve as a guideline. Contact JST for details.

(2.0)

⟨SMT type (viewed from component side) ⟩



Note: 1. Tolerances are non-cumulative: ±0.05mm for all centers. 2. The dimensions above should serve as a guideline. Contact JST for details.

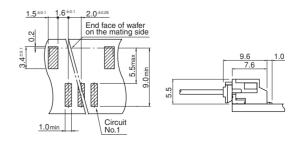
Specifications —

- Current rating: 2A AC, DC (AWG #24)
- Voltage rating: 100V AC, DC
- Temperature range: -25°C to +85°C (including temperature rise in applying
 - electrical current)
- Contact resistance: Initial value/10m Ω max. After environmental testing/20m Ω max.
- Insulation resistance: 1,000M Ω min.
- Withstanding voltage: 800V AC/minute
- Applicable wire: AWG #32 to #24
- Applicable PC board thickness: 0.8 to 1.6mm
- * Compliant with RoHS.
- * Refer to "General Instruction and Notice when using Terminals and Connectors" at the end of this catalog.
- * Contact JST for details.

Standards ·

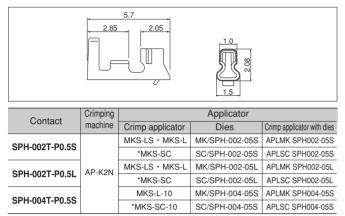
- Recognized E60389
- GE Certified LR20812
- A R75087

Side entry type



PH CONNECTOR

Contact



Model No.		Q'ty /					
	mm ²	AWG #	Insulation O.D. (mm)	reel			
SPH-002T-P0.5S	0.05 ~ 0.22	30~24	0.9~1.5	0.000			
SPH-002T-P0.5L	0.08 ~ 0.22	28~24	0.8~1.5	8,000			
SPH-004T-P0.5S	-P0.5S 0.032~0.08 32~28 0.5~0.9		10,000				
Material and Finish							

Phosphor bronze, tin-plated (reflow treatment)

RoHS compliance Note:

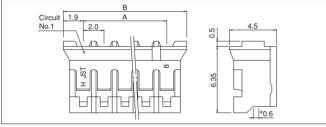
1. Contact JST for gold-plated products.

2. SPH-002T-P0.5L is low-insertion force type contact, for easier insertion/ withdrawal, which would be less resistant to the vibration. The crimp height is different from the standard.

3. Contact JST for details.

Note: *Strip-crimp applicator

Housing



<For reference> As the color identification the following alphabet shall be put in the underlined part.

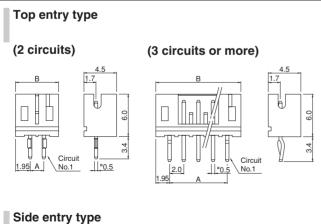
For availability, delivery and minimum order quantity, contact JST.

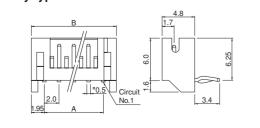
PHR-2-00 ex.

(blank)...natural (white)

BK...black R...red TR...tomato red BL...blue Y...yellow L...lemon yellow M...green D...orange N...brown P...purple PK...pink H...gray LE...light blue FY...vivid yellow DPK...dark pink

Through-hole type shrouded header





0	Maralal Mar	Dimensi	Q'ty /		
Circuits	Model No.	A	В	box	
2	PHR-2	2.0	5.8	1,000	
3	PHR-3	4.0	7.8	1,000 PLU	1021196
4	PHR-4	6.0	9.8	1,000	
5	PHR-5	8.0	11.8	1,000	
6	PHR-6	10.0	13.8	1,000	
7	PHR-7	12.0	15.8	1,000	
8	PHR-8	14.0	17.8	1,000	
9	PHR-9	16.0	19.8	1,000	
10	PHR-10	18.0	21.8	1,000	
11	PHR-11	20.0	23.8	1,000	
12	PHR-12	22.0	25.8	1,000	
13	PHR-13	24.0	27.8	1,000	
14	PHR-14	26.0	29.8	1,000	
15	PHR-15	28.0	31.8	1,000	
16	PHR-16	30.0	33.8	1,000	
		Material			

PA 66, UL94V-0, natural (white)

RoHS compliance

Olivertite	Model No.		Dimensions (mm)		Q'ty / box		
Circuits	Top entry type	Side entry type	A	В	Top entry type	Side entry type	
2	B2B-PH-K-S	S2B-PH-K-S	2.0	5.9	1,000	1,000	
3	B3B-PH-K-S	S3B-PH-K-S	4.0	7.9	1,000	1,000	
4	B4B-PH-K-S	S4B-PH-K-S	6.0	9.9	1,000	500	
5	B5B-PH-K-S	S5B-PH-K-S	8.0	11.9	1,000	500	
6	B6B-PH-K-S	S6B-PH-K-S	10.0	13.9	1,000	500	
7	B7B-PH-K-S	S7B-PH-K-S	12.0	15.9	500	500	
8	B8B-PH-K-S	S8B-PH-K-S	14.0	17.9	500	250	
9	B9B-PH-K-S	S9B-PH-K-S	16.0	19.9	500	250	
10	B10B-PH-K-S	S10B-PH-K-S	18.0	21.9	500	250	
11	B11B-PH-K-S	S11B-PH-K-S	20.0	23.9	500	250	
12	B12B-PH-K-S	S12B-PH-K-S	22.0	25.9	400	250	
13	B13B-PH-K-S	S13B-PH-K-S	24.0	27.9	250	250	
14	B14B-PH-K-S	S14B-PH-K-S	26.0	29.9	250	250	
15	B15B-PH-K-S	S15B-PH-K-S	28.0	31.9	250	200	
16	B16B-PH-K-S	S16B-PH-K-S	30.0	33.9	250	200	
Material and Finish							

Material and Finish
Post: Brass, copper-undercoated, tin-plated (reflow treatment) Wafer: PA 66, UL94V-0, natural (white)

RoHS compliance This product displays (LF)(SN) on a label. As the color identification, <For reference>

the following alphabet shall be put in the underlined part. For availability, delivery and minimum order quantity, contact JST.

B2B-PH-K-oo ex.

S...natural (white)

K...black R...red TR...tomato red

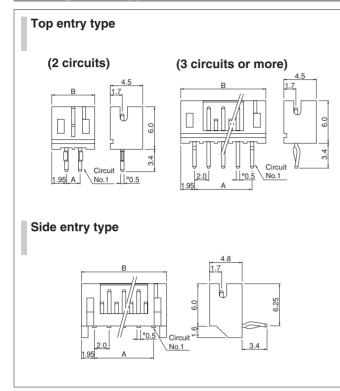
E...blue Y...yellow L...lemon yellow M...green

O...orange N...brown P...purple PK...pink H...gray

LE...light blue FY...vivid yellow (blank)...ivory

PH CONNECTOR

Through-hole type shrouded header {Low insertion force type}



Circuits	Model No.		Dimensions (mm)		Q'ty / box	
	Top entry type	Side entry type	А	В	Top entry type	Side entry typ
2	B2B-PH-KL	S2B-PH-KL	2.0	5.9	1,000	1,000
3	B3B-PH-KL	S3B-PH-KL	4.0	7.9	1,000	1,000
4	B4B-PH-KL	S4B-PH-KL	6.0	9.9	1,000	500
5	B5B-PH-KL	S5B-PH-KL	8.0	11.9	1,000	500
6	B6B-PH-KL	S6B-PH-KL	10.0	13.9	1,000	500
7	B7B-PH-KL	S7B-PH-KL	12.0	15.9	500	500
8	B8B-PH-KL	S8B-PH-KL	14.0	17.9	500	250
9	B9B-PH-KL	S9B-PH-KL	16.0	19.9	500	250
10	B10B-PH-KL	S10B-PH-KL	18.0	21.9	500	250
11	B11B-PH-KL	S11B-PH-KL	20.0	23.9	500	250
12	B12B-PH-KL	S12B-PH-KL	22.0	25.9	400	250
13	B13B-PH-KL	S13B-PH-KL	24.0	27.9	250	250
14	B14B-PH-KL	S14B-PH-KL	26.0	29.9	250	200
15	B15B-PH-KL	S15B-PH-KL	28.0	31.9	250	200
16	B16B-PH-KL	S16B-PH-KL	30.0	33.9	250	200

Material and Finish

Post: Copper alloy, copper-undercoated, tin-plated (reflow treatment) Wafer: PA 66, UL94V-0, gray

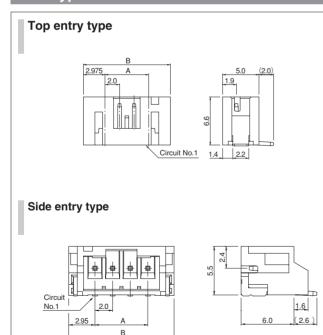
RoHS compliance This product displays (LF)(SN) on a label.

<Por reference> As the color identification, the following alphabet shall be put in the underlined part. For availability, delivery and minimum order quantity, contact JST.

ex. B2B-PH-KL-<u>oo</u>

(blank)...gray R...red E...blue S...natural (white)

SMT type shrouded header



	Mod	el No.	Dimensions (mm		(mm)		
Circuits	Top entry type	Side entry type	А	В		Q'ty / reel	
	TOP entry type			Top entry type	Side entry type	1861	
2	B2B-PH-SM4-TB	S2B-PH-SM4-TB	2.0	7.95	7.9	1,000	
3	B3B-PH-SM4-TB	S3B-PH-SM4-TB	4.0	9.95	9.9	1,000	
4	B4B-PH-SM4-TB	S4B-PH-SM4-TB	6.0	11.95	11.9	1,000	
5	B5B-PH-SM4-TB	S5B-PH-SM4-TB	8.0	13.95	13.9	1,000	
6	B6B-PH-SM4-TB	S6B-PH-SM4-TB	10.0	15.95	15.9	1,000	
7	B7B-PH-SM4-TB	S7B-PH-SM4-TB	12.0	17.95	17.9	1,000	
8	B8B-PH-SM4-TB	S8B-PH-SM4-TB	14.0	19.95	19.9	1,000	
9	B9B-PH-SM4-TB	S9B-PH-SM4-TB	16.0	21.95	21.9	1,000	
10	B10B-PH-SM4-TB	S10B-PH-SM4-TB	18.0	23.95	23.9	1,000	
11	B11B-PH-SM4-TB	S11B-PH-SM4-TB	20.0	25.95	25.9	1,000	
12	B12B-PH-SM4-TB	S12B-PH-SM4-TB	22.0	27.95	27.9	1,000	
13	B13B-PH-SM4-TB	S13B-PH-SM4-TB	24.0	29.95	29.9	1,000	
14	B14B-PH-SM4-TB	S14B-PH-SM4-TB	26.0	31.95	31.9	1,000	
15	B15B-PH-SM4-TB	S15B-PH-SM4-TB	28.0	33.95	33.9	1,000	
16	B16B-PH-SM4-TB	—	30.0	35.95	-	1,000	

Material and Finish

Post: Copper alloy, copper-undercoated, tin-plated (reflow treatment) Wafer: PA, UL94V-0, natural (ivory) Solder tab: Brass, copper-undercoated, tin-plated (reflow treatment)

RoHS compliance This product displays (LF)(SN) on a label. Note: Contact JST for the top entry type headers with suction cap.

<For reference> As the color identification,

the following alphabet shall be put in the underlined part. For availability, delivery and minimum order quantity, contact JST.

ex. B2B-PH-SM4-<u>oo</u>-TB

(blank)...natural (ivory)

R...red E...blue M...green L...lemon yellow K...black DPK...dark pink