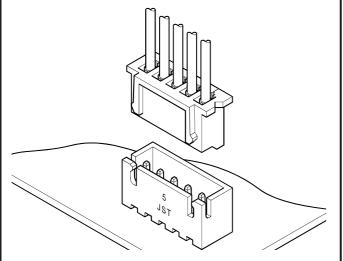
www.pewtronic.com





2.5mm pitch/Disconnectable Crimp style connectors

CONNECTOR



The XH connector was developed based on the high reliability and versatility of our NH series connectors. The connector is very small with a mounting height of 9.8mm.

- Original folded beam contact
- Box-shaped shrouded header
- Header with a boss
- Interchangeability
- Conforming to the HA terminal

Specifications -

- Current rating: 3A AC, DC (AWG #22)
- Voltage rating: 250V AC, DC

• Temperature range: -25°C to +85°C (including temperature rise in applying electrical current)

- Contact resistance: Initial value/ 10 m Ω max. After environmental tests/ 20 m Ω max.
- Insulation resistance: 1,000 M Ω min.
- Withstanding voltage: 1,000 V AC/minute
- Applicable wire: AWG #30 to #22
- Applicable PC board thickness: 1.6 mm

* Refer to "General Instruction and Notice when using Terminals and Connectors" at the end of this catalog.

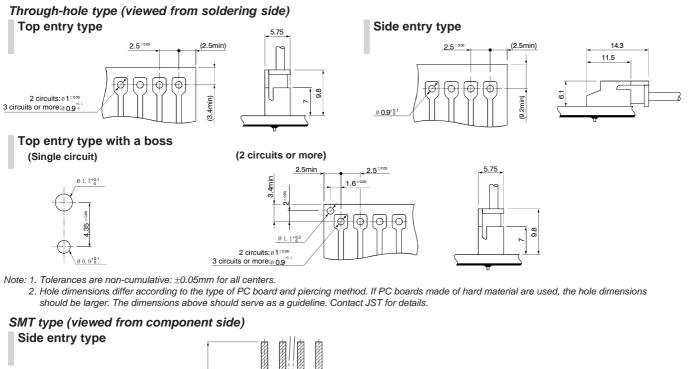
- * Contact JST for details.
- * Compliant with RoHS.

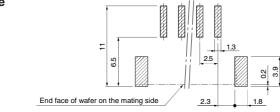
Standards -

Recognized E60389

Certified LR20812

▲ J50014297





Note: 1. Tolerances are non-cumulative: ±0.05mm for all centers.

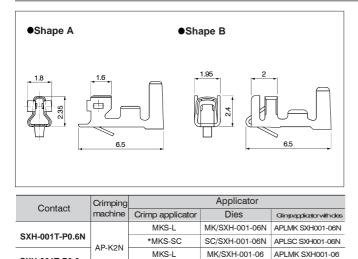
2. The dimensions above should serve as a guideline. Contact JST for details.

TSSC018.01(XH)



XH CONNECTOR

Contact



	Model No.	Shape	Applicable Wire		Insulation O.D	Q'ty /
			mm ²	AWG#	(mm)	reel
	SXH-001T-P0.6N	Α	0.13~0.33	26~22	1.3~1.9	5,000
	SXH-001T-P0.6	в	0.08~0.33	28~22	0.9~1.9	8.000
	SXH-002T-P0.6		0.05~0.13	30~26	0.9~1.3	0,000

Material and Finish

Phosphor bronze, tin-plated (reflow

RoHS compliance

Note:

1. Contact JST if you require gold-plated contacts or contacts made of brass. 2. Contact JST also if you require shielded wires, thin wires or other

special wires.

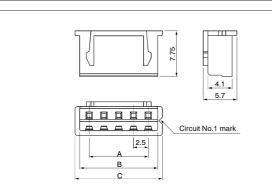
3. SXH-001T-P0.6N is low-insertion force type contact, for easier insertion/ withdrawal, which would be less resistant to the vibration.

	Crimoning	Applicator			
Contact	Crimping machine		Dies	Crimp applicator with dies	
SXH-002T-P0.6	AP-K2N	MKS-L	MK/SXH-002-06	APLMK SXH002-06	
3ATT-0021-P0.0		*MKS-SC	SC/SXH-002-06	APLSC SXH002-06	

Note: *Strip-crimp applicator

Housing

SXH-001T-P0.6



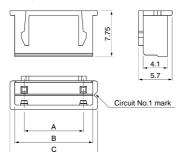
*MKS-SC

SC/SXH-001-06

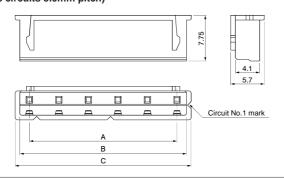
APLSC SXH001-06

Plugged up

(2 circuits 10.0mm pitch)



(6 circuits 5.0mm pitch)



	Circuits	Model No.	D	imensions (m	ım)	
	Circuits	WOUEI NO.	А	В	С	Q'ty/bag
	1	XHP-1	-	3.2	4.8	1,000
	2	XHP-2	2.5	5.7	7.3	1,000
	2	XHP-2(10.0)-U	10.0	13.2	14.8	1,000
	3	XHP-3	5.0	8.2	9.8	1,000
	4	XHP-4	7.5	10.7	12.3	1,000
	5	XHP-5	10.0	13.2	14.8	1,000
PLU021131	6	XHP-6	12.5	15.7	17.3	1,000
	6	XHP-6(5.0)-U	25.0	28.2	29.8	1,000
	7	XHP-7	15.0	18.2	19.8	1,000
	8	XHP-8	17.5	20.7	22.3	1,000
	9	XHP-9	20.0	23.2	24.8	1,000
	10	XHP-10	22.5	25.7	27.3	1,000
	11	XHP-11	25.0	28.2	29.8	1,000
	12	XHP-12	27.5	30.7	32.3	1,000
	13	XHP-13	30.0	33.2	34.8	1,000
	14	XHP-14	32.5	35.7	37.3	1,000
	15	XHP-15	35.0	38.2	39.8	1,000
	16	XHP-16	37.5	40.7	42.3	1,000
	20	XHP-20	47.5	50.7	52.3	500
			Material			

PA 6, UL94V-0, natural (white)

RoHS compliance

Note:

1. XHP-2(10.0)-U is 2 circuits 10.0mm pitch plugged up.

Not UL/CSA/TU[®]V approved. 2. XHP-6(5.0)-U is 6 circuits 5.0mm pitch plugged up. Not UL/CSA/TU"V approved.

<For reference> As the color identification,

the following alphabet shall be put in the underlined part. For availability, delivery and minimum order quantity, contact

XHP-1-<u>00</u> ex.

(blank)...natural (white)

BK...black R...red E...blue Y...yellow L...lemon yellow M...green D...orange N...brown FY...vivid yellow

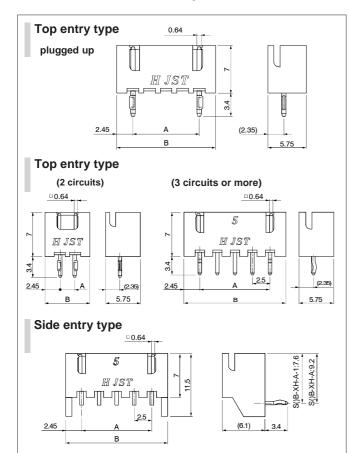
<Plugged up type>

XHP-2(10.0)-U-oo ex. (blank)...natural (white)

R...red E...blue

Through-hole type shrouded header

The shrouded headers are interchangeable with those of the NR and NRD insulation displacement connectors, and JQ board-to-board connectors.



	Model No.			Dimensions (mm)		Q'ty / box	
Grouits	Top Entry Type	Side Ent	ry Туре	А	В	Top Entry Type	Side Entry Type
2	B2B-XH-A	S2B-XH-A-1	S2B-XH-A	2.5	7.4	1,000	1,000
2	B2(10.0)B-XH-A-U	-	-	10.0	14.9	1,000	-
3	B3B-XH-A	S3B-XH-A-1	S3B-XH-A	5.0	9.9	1,000	1,000
4	B4B-XH-A	S4B-XH-A-1	S4B-XH-A	7.5	12.4	500	500
5	B5B-XH-A	S5B-XH-A-1	S5B-XH-A	10.0	14.9	500	500
6	B6B-XH-A	S6B-XH-A-1	S6B-XH-A	12.5	17.4	500	500
7	B7B-XH-A	S7B-XH-A-1	S7B-XH-A	15.0	19.9	500	250
8	B8B-XH-A	S8B-XH-A-1	S8B-XH-A	17.5	22.4	250	250
9	B9B-XH-A	S9B-XH-A-1	S9B-XH-A	20.0	24.9	250	250
10	B10B-XH-A	S10B-XH-A-1	S10B-XH-A	22.5	27.4	250	250
11	B11B-XH-A	S11B-XH-A-1	S11B-XH-A	25.0	29.9	250	250
12	B12B-XH-A	S12B-XH-A-1	S12B-XH-A	27.5	32.4	250	200
13	B13B-XH-A	S13B-XH-A-1	S13B-XH-A	30.0	34.9	250	200
14	B14B-XH-A	S14B-XH-A-1	S14B-XH-A	32.5	37.4	250	200
15	B15B-XH-A	S15B-XH-A-1	S15B-XH-A	35.0	39.9	250	100
16	B16B-XH-A	-	S16B-XH-A	37.5	42.4	200	100
20	B20B-XH-A	-	-	47.5	52.4	100	-

Material and Finish

Post: Brass, copper-undercoated, tin-plated (reflow treatment) Wafer: PA 66, UL94V-0, natural (white)

RoHS compliance This product displays (LF)(SN) on a label. Note: B2(10.0)B-XH-A-U is 2 circuits 10.0mm pitch plugged up. Not UL/CSA/TÜV approved.

<For reference> As the color identification,

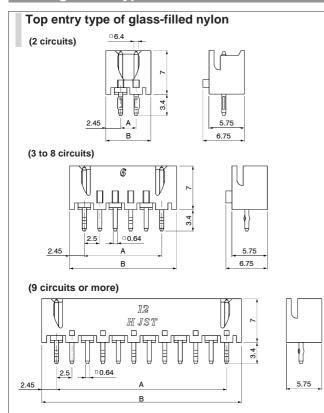
the following alphabet shall be put in the underlined part. For availability, delivery and minimum order quantity, contact JST.

ex. S3B-XH-A(-1)-oo

(blank)...natural (white)

BK...black R...red E...blue Y...yellow L...lemon yellow M...green D...orange N...brown FY...vivid yellow

Through-hole type shrouded header



Circuits	Model No.	Dimensi	Q'ty / bag	
Circuits		А	В	
2	B2B-XH-2	2.5	7.4	1,000
3	B3B-XH-2	5.0	9.9	1,000
4	B4B-XH-2	7.5	12.4	500
5	B5B-XH-2	10.0	14.9	500
6	B6B-XH-2	12.5	17.4	500
7	B7B-XH-2	15.0	19.9	500
8	B8B-XH-2	17.5	22.4	250
9	B9B-XH-2	20.0	24.9	250
10	B10B-XH-2	22.5	27.4	250
11	B11B-XH-2	25.0	29.9	250
12	B12B-XH-2	27.5	32.4	250
13	B13B-XH-2	30.0	34.9	250
14	B14B-XH-2	32.5	37.4	250
15	B15B-XH-2	35.0	39.9	250
	Μ	aterial and Finish		

Post: Brass, copper-undercoated, tin-plated (reflow treatment) Wafer: Glass-filled PA 66, UL94V-0, natural (ivory)

RoHS compliance This product displays (LF)(SN) on a label.

<For reference> As the color identification,

the following alphabet shall be put in the underlined part. For availability, delivery and minimum order quantity, contact JST.

ex. B2B-XH-2-<u>oo</u>

(blank)...natural (ivory)

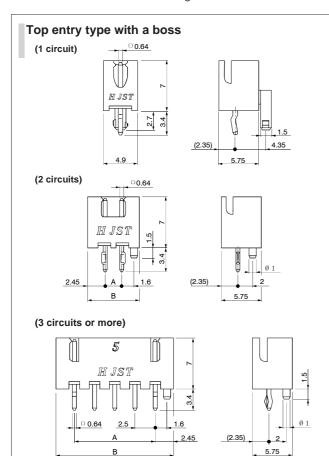
C...black R...red E...blue Y...yellow M...green

T\$\$6018.01(XH)

XH CONNECTOR

Through-hole type shrouded header

The shrouded headers are interchangeable with those of the NR and NRD insulation displacement connectors, and JQ board-to-board connectors.



Circuits	Model No.	Dimensi	Q'ty /	
Circuits		Α	В	bóx
1	*B1B-XH-AM	-	-	1,000
2	B2B-XH-AM	2.5	7.4	1,000
3	B3B-XH-AM	5.0	9.9	1,000
4	B4B-XH-AM	7.5	12.4	500
5	B5B-XH-AM	10.0	14.9	500
6	B6B-XH-AM	12.5	17.4	500
7	B7B-XH-AM	15.0	19.9	500
8	B8B-XH-AM	17.5	22.4	250
9	B9B-XH-AM	20.0	24.9	250
10	B10B-XH-AM	22.5	27.4	250
12	B12B-XH-AM	27.5	32.4	250

Material and Finish

Post: Brass, copper-undercoated, tin-plated (reflow treatment) Wafer: PA 66, UL94V-0, natural (white)

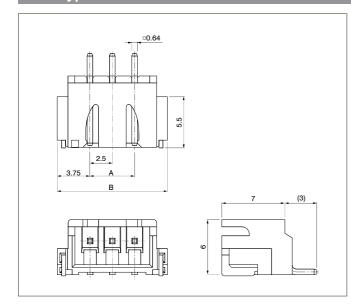
RoHS compliance This product displays (LF)(SN) on a label. Note: *Marked product is not UL/CSA/TÜV approved.

<For reference> As the color identification, the following alphabet shall be put in the underlined part. For availability, delivery and minimum order quantity, contact JST.

B1B-XH-AM-oo ex.

(blank)...natural (white) BK...black R...red E...blue Y...yellow L...lemon yellow M...green

SMT type shrouded header



	Model No.	Dimensio	Q'ty /	
Circuits		А	В	reel
3	S3B-XH-SM4-TB	5.0	12.5	500
4	S4B-XH-SM4-TB	7.5	15.0	500
6	S6B-XH-SM4-TB	12.5	20.0	500

Material and Finish

Post: Copper alloy, copper-undercoated, tin-plated (reflow treatment) Wafer: PA 6T, UL94V-0, natural (ivory) Solder tab: Brass, copper-undercoated, tin-plated (reflow treatment)

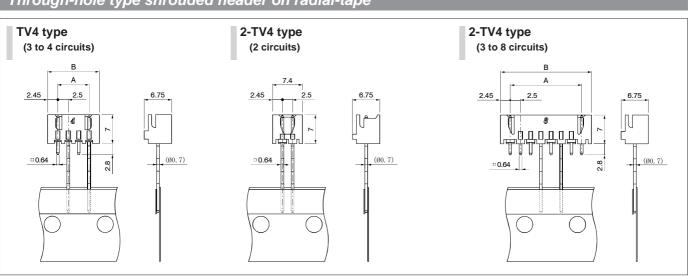
RoHS compliance This product displays (LF)(SN) on a label. Note: The products listed above are supplied on embossed-tape.

<For reference> As the color identification, the following alphabet shall be put in the underlined part. For availability, delivery and minimum order quantity, contact JST.

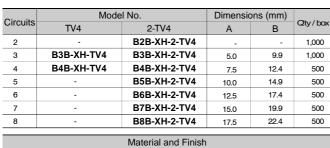
S3B-XH-SM4-oo-TB ex.

(blank)...natural (ivory)

M...green R...red E...blue L...lemon yellow

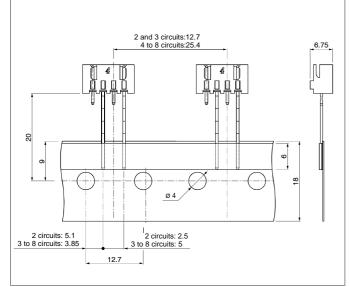


Through-hole type shrouded header on radial-tape



Post: Brass, copper-undercoated, tin-plated (reflow treatment) Wafer: TV4 type/ PA 66, UL94V-0, natural (white) 2-TV4 type/ Glass-filled PA 66, UL94V-0, natural (ivory)

Taping specification



Note: Conforms to JIC C 0806 of "Tape packaging of components with unidirectional leads on continuous tapes".

RoHS compliance This product displays (LF)(SN) on a label.

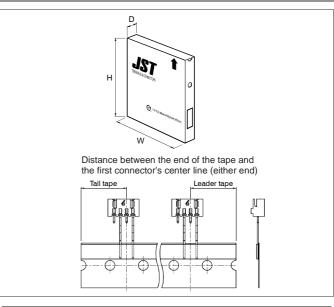
<For reference> As the color identification,

the following alphabet shall be put in the underlined part. For availability, delivery and minimum order quantity, contact JST.

ex. B2B-XH-2-TV4-oo

(blank)...natural (TV4 type/white, 2-TV4 type/ivory) C...black (glass-filled) BK...black R...red E...blue Y...yellow M...green

Packaging specifications

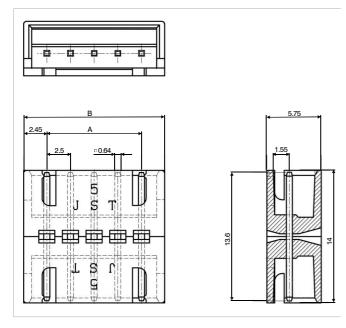


Package type		Flat pack (zigzag folded)		
Distance between fe	olds	24 indexing holes per fold (304.8mm)		
Box size		316(W)X45(D)X330(H)mm		
Distance between the the first connector's c	end of the tape and enter line (either end)	19.05mm		
Quantity	2,3 circuits	1,000 pcs. / box		
Quantity	4~8 circuits	500 pcs. / box		

Note: Products of different packaging specifications are also available. Contact JST for details.

XH CONNECTOR

Unit for wire-to-wire connection



Circuits	Model No.	Dimens	Q'ty /	
Circuits	WOULD NO.	A	В	box
2	B2B-XH-TW	2.5	7.4	12,000
3	B3B-XH-TW	5.0	9.9	9,000
4	B4B-XH-TW	7.5	12.4	9,000
5	B5B-XH-TW	10.0	14.9	12,000
6	B6B-XH-TW	12.5	17.4	6,000
7	B7B-XH-TW	15.0	19.9	4,500
8	B8B-XH-TW	17.5	22.4	4,500
11	B11B-XH-TW	25.0	29.9	2,400
12	B12B-XH-TW	27.5	32.4	2,400

Material and Finish

Post: Brass, copper-undercoated, tin-plated (reflow treatment) Wafer: PA 66, UL94V-0, natural (white)

RoHS compliance This product displays (LF)(SN) on a label.