

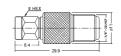
T-type triple SMA female gold-pin





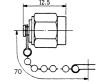
SMA male to F female gold-pin





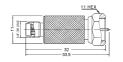
Protective cap for SMA female





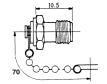
SMA female to F male gold-pin





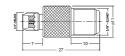
Protective cap for SMA male





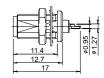
SMA female to F female gold-pin





SMA female bulkhead gold-pin





Double SMA female gold-pin

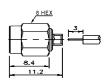




PLU010177

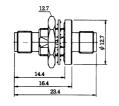
SMA male solder type for semi-rigid cable gold-pin (RG402U/405U)





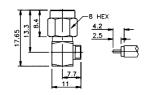
Double SMA female bulkhead gold-pin





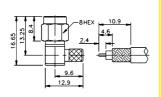
Right angle SMA male solder type for semi-rigid cable gold-pin (RG402U/405U)





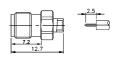
Right angle SMA male crimp type gold-pin





SMA female solder type for semi-rigid cable gold-pin (RG402U/405U)





Right angle SMA male to female gold-pin





SMA female chassis mount gold-pin (RG402U/405U)







T-type SMA male to double female gold-pin





SMA female chassis mount gold-pin (RG402U/405U)





